

registration guidelines of the award

european prize for urban public space 2022



access to registration procedures 01

Step 1

Enter the 2022 edition of the Prize and click on the *Registration* button.

From the upper black strip, you can change the language of the interface –English, Catalan or Spanish – with which you will make your registration.

Step 2

Click on *New registration* to begin a registration process. If you wish to make more than one registration for the Prize, be sure to close the session of the first registration —by clicking on the work code in the upper black strip— before starting a new one.

If you have already begun the registration process for a work, click on *Access my registration* to enter in it, using your work code and your password.

CCCB CCCB EDUCACIÓ CCCB LAB KOSMOPOLIS PUBLIC SPACE XCÈNTRIC	English Català	Castellano
↓ public space		
The Prize Works Multimedia Activities - About us -	Search	Q
Home > The Prize > Registration		
New registration		
Welcome to the 2022 European Public Space Prize		
Before beginning the registration process, we recommend that you carefully read the rules and the registr	ration guidelines.	
In the event that you want to submit more than one work, an online registration process must be carried o	out for each of the w	orks.
f you wish to begin the registration process for a work, click on the following link:		
	New registra	ition
Access my registration		
If you have already begun the process and registered a work, you must click here in order to access it.		
Access my registration		

new registration 02

Step 1: data of the person presenting the work +password

Works might be presented in the name of author, in the name of the developer, or both.

The presenter is the main contact with the Prize organisation.

In case of submitting more than one work to the Prize, it is necessary to do this process for each one of the works.

The information on the form must be submitted in lowercase.

The Prize	Works N	Aultimedia	Activities .	About us 🗸	,		Search	٩
			Ne	w reg	is	stration		
Welcome to th	he European	Prize for Ur	rban Public Spa	ice 2022				
Works presen	ted for the P	rize must be	e in the name of	f the authors	and	d/or the promotors, or institutions responsible	e for the proj	ject.
						r competition purposes and for future contac imentation necessary.	ts, and may l	be
guarantee tha	it all necessa	iry permissio		obtained on t	the o	bility for the accuracy of the information sub documentation submitted so that Public Spa		ish it,
consult the <u>ru</u>	les and the r	egistration g		ase of any fu	irthe	cumentation that must be submitted, we reco er doubts or if you need assistance during the		
		and the second second			S. S. S. S.	provided is correct. By means of this form, a u may proceed with the registration process.		rill be
Thank you for	your particip	pation!						
Data of the p	person pres	enting the	work					
						📩 All fields	are mandato	ory
	Nam	1e 🜟 A	nna					
	Last nam	ie 📩 S	alabert					
	Ema	ail 📩 ar	salabert@tortosa	irq.com				
	Phor	1e <mark>*</mark> +:	3466068900					
	Passwor	rd 🜟 🔹 🚦		œ.	9			
R	epeat <mark>passwo</mark> r	rd ★	**	đ	9			
		want to recei	ive Prize commur	nications		☑ I accept the <u>data protection policy</u> *		

new registration/2 02

Step 2: información sobre la obra

If possible, avoid including the name of the city in the name of the work.

Work data		
Original name	Parc del Riu Ebre	
Name (English) 🜟	Ebre River Park	
City 🜟	Tortosa	
Country 📌	Spain	٥
	<u>د</u> ۶	
Text Veri	fication *	
		Save

Step 3: workcode + password

A **work code** is generated that, with the password, it allows you to access the private area from where you can continue the registration process. You will also receive an email with the name of the work and the work code, as a reminder.

• pur	olic space						
he Prize	Works	Multimedia	Activities ~	About us 、		Search	C
	Registration	·	d successfully. To a	ccess your regis	tration you must use this code and the password.		×
og in							
					Password		
k code							

access to registration 03

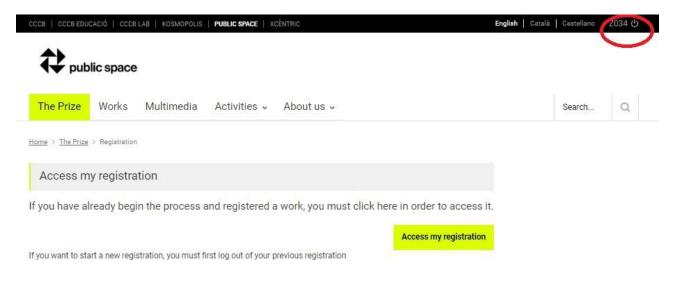
Step 1: access to registration

From the *Access my registration* button you reach the same screen from where, through the project code and your password, you can enter the private registration area.

he Prize	Works	Multimedia	Activities ~	About us	·	Search	Q
na 1 Tha Priza	> Registration						
<u>e / mernze</u>	2 Neglociación						
_og in							
LUGIN							
ork code					Password		
z034							
2034							

Step 2: to begin another registration

If you want is to begin another registration, you will not be able to do it until you log out from your previous registration, by clicking on the work code in the upper black strip.



Step 1

Important!

Using your work code and your password you may access this section as often as you wish to edit and complete the information until the online registration period closes (17 May at 12 pm)

You have to fill in the required fields of the different sections. If a registration is not edited for 15 minutes, the session will expire and, although the registration can be edited, the changes will not be saved.

From the *Preview* section you can preview your entry at any time as it will be seen by the members of the jury in the voting process.

From the *Review/Finalise* section you can review the status of your registration or check if there is any information or documentation missing, as well as closing your registration when it is finished. Once the process is finished, you will be able to enter the registration and see the information, but you will not be able to edit or modify it.

		English Català	Castellano	Z034 🖰
✓ public space				
The Prize Works Multimedia Activities - About us -			Search	Q
tome > The Prize > Registration				
Edition 20)21			
Registratio	n Z034			
5				
Start Presenter Work Authors Developers Report Ir	mages Review/Finalise	Preview >		
n this private area you may introduce all the information required for y n the 2022 award. By way of your work code and your password you r				
ection as often as you wish to edit and complete the information until				
egistration period closes (17 May at 12 p.m.).				
f you have any doubts or questions regarding the registration and the	documentation			
hat must be submitted, consult the rules and the registration guidelin				
hat must be submitted, consult the rules and the registration guidelin				
f you have any doubts or questions regarding the registration and the that must be submitted, consult the rules and the registration guidelin any further doubts, contact <u>publicspace@cccb.org</u> . Please, fill in the following fields, making sure that all the required infor	les. In case of			

private area: presenter 05

Step 1

The presenter is the main contact with the Prize and might submit the work in the name of the authors, in the name of the promotors, or both.

Remember to save the information before continuing with your registration.

The Prize Works Multimedia Act	iivities 🗸 About us 🗸	Search Q	
	Registration Z034		
Start Presenter Work Authors Data of the person presenting the work	Developers Report Images Review/Finalise Preview >		
	📩 All fi	elds are mandato	ry
Name 📩	Anna		
Last name 🚼	Salabert		
Organization 🔶	Tortosa Arquitectura		
Email 🔶	asalabert@tortosarq.com		
Address 🚼	Plaça dels Banys, 5		
City 🐈	Tortosa		
Country 🔶	Spain	٠	
Postal code 🐈	43500		
Phone 😓	+34660468668		
Presented	☑ In name of the author □ In name of the developer		
Contact language 📩	Catalan	÷	
		Save	

private area: work 06

Step 1

Remember to save the information before continuing with your registration.

Registration Z034

Start Presenter Work Authors	Developers Report Images Review/Finalise Preview >
Work data	📩 All fields are mandatory
Original name	Parc del riu Ebre
Name (English) 📩	River Ebre Park
City (original language) 📩	Tortosa
Country 📩	Spain •
Category	PARK/GARDEN •
Project management	Olga Cérieux
Constructor	Onilsa
Web	
Beginning of the project 🚖	2018
Beginning of work 🐈	2019
End of work 🚖	2021
Area (m²) 📩	145,000
Cost (€) 📩	23,925,000

Site management = person who manages the work Website = website of the work

Surface of the work: Do not enter decimal points or text, only whole numbers. Example: Correct format: 5000 /5,000. Incorrect format: 5.000.

Total cost: Do not enter commas or text, only whole numbers. Example: Correct format: 5000 /5,000. Incorrect format: 5.000.

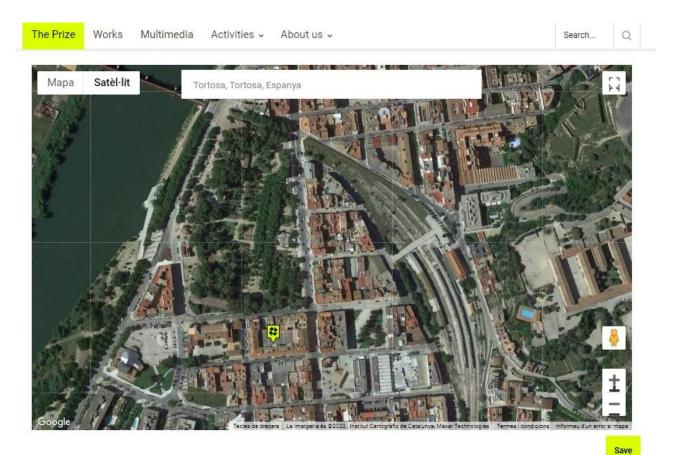
private area: work/2 06

Step 2: geolocation of the work

You can geolocate the work in two ways:

- Write the location of your work inside the text box
- Find and frame the site on the map

Once located, drag the placemark over the site and click to place it. Remember to save the information before continuing with your registration.





Step 1

Clicking on the Add Author button creates the necessary authors

Registration Z034

	Preview >	Review/Finalise	Images	Report	Developers	Authors	Work	Presenter	Start
								fo	thor in
	Delete	ļ						r	Author
	Ō						ra	sa Arquitectu	Tortos
A	0						<u>ra</u>	<u>sa Arquitectu</u>	_lortos

Step 2

Select whether it is an individual author or a firm, company or group.

Update Author		
C Individual Coroup/Collective	Name	
Surname(s)/ Group name *	Contact person	
Tortosa Arquitectura	Josep Miquel	
Email *	City *	
asalabert@tortosarq.com	Tortosa	enUS
Country *	Contact language *	
Spain	• Català	٥
Collaborators		
Ana Busquets, paisajista		
	Save	



Step 1

Developers are the institutions that have sponsored or promoted the work. Clicking on the *Add Developer* button and create the necessary developers.

Registration Z034

Start	Presenter	Work	Authors	Developers	Report	Images	Review/Finalise	Preview >	
evelope	er info								
Devel	oper							Delete	
Deven	1187								

Step 2

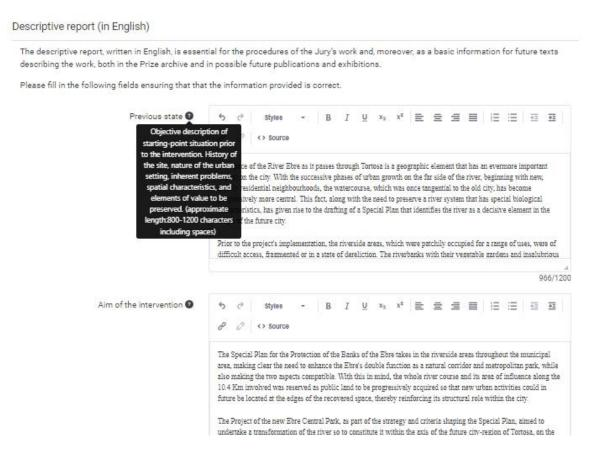
Update Developer	
Name	Name in English *
Ajuntament de Tortosa	Tortosa City Council
Contact person	E-mail *
Anna Salabert	asalabert@tortosarq.com
City *	Country *
Tortosa	Spain
Contact language *	
Català	
	Save

private area: descriptive report 09

Step 1

The four sections of the report must be completed in English –«Previous state», «Aim of the intervention», «Description» and «Evaluation»— with a maximum of 1200 characters per section.

By clicking on the question mark next to the name of the field, you will see an explanation of the content to be included in each section.



private area: images 10

Step 1

Start	Presenter	Work	Authors	Developers	Report	Images	Review/Finalise	Preview >
-------	-----------	------	---------	------------	--------	--------	-----------------	-----------

All images should be presented in low resolution, in .PNG or .JPG format, with a minimum of 2,000 pixels on the longest side and a maximum size of 3Mb per each imatge.

Each image is to be correctly identified with the code of the work ,and must provide the following information: year, ownership of rights, and brief description of the image (in English).

A minimum of 10 and a maximum of 20 digital images are required, which must include:

. One photo prior to the intervention and one photo subsequent to the intervention, from the same standpoint if possible.

- Maps, drawings or photomaps of the location in its urban setting.

Photographs of the finished work. in order from most to least representative. Images reflecting citizen use of the new public space are "desirable.

In keeping with the needs of the Jury's decision-making procedures, the presenter may be contacted and asked to furnish high-resolution images and other complementary material.

Before image 🔞

Name	Descarrega	Preview	Eliminar
Hereford_CathedralWest_End_before.JPG	Ŧ	۲	Ō

After image 🕜

Name	Descarrega	Preview	Eliminar	
ARM 013.jpg	Ŧ	۲	Ō	

Work done images 😗

Add Work Done Image

Name	Descarrega	Preview	Eliminar	Ordre
Hereford_Cathedralaspirational_West_End.jpg	Ŧ	۲	Ô	*. *
IMG_1447.JPG		۲	Ô	. .
Hereford_Cathedralarchitectural_lighting.jpg	4	۲	Ô	* .*
Hereford_Cathedralapple_tree_dedication.jpg	Ŧ	۲	ô	A.Y

private area: images/2 10

Step 2

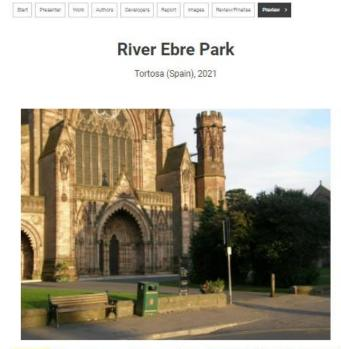
Remember to include the copyright information, as well as a descriptive sentence —in English— of the images.

Name		Descarrega	Preview	Eliminar
Hereford_Cat	hedral - West_End_before.JPG	Ŧ	۲	0
After image	Add Work Done Image			×
Name	File			ıinar
Hereford_(Tria un fitxer IMG_1447.JPG Year			
Work done	2019			
	Copyright			-
Add Work Dor	Tortosa Arquitectes			
Name	Description People walking and enjoying the park			Ordre
Hereford_(Leople Haiking and choying the part			*. *
Hereford_(Save			*. *
Hereford_(UPPE .			A.Y
Hereford_(*

private area: preview $\frac{11}{1}$

Step 1

From this section you can see your entry in the same format that the members of the jury will see it during the online voting process.





Previous state

The space of the River Exre as it passes through Tortosa is a geographic element that has an evermore important impact on the city. With the successive phases of urban growth on the far side of the river, beginning with new, mainly residential neighbourhoods, the watercourse, which was once tangential to the old city, has become progressively more central. This fact, along with the need to preserve a river system that has a special biological characteristics, has given rise to the drafting of a Special Plan that identifies the river as a decisive element in the shape of the future city.

Prior to the project's implementation, the riverside areas, which were patchily occupied for a range of uses, were of difficult access, fragmented or in a state of dereliction. The riverbanks with their vegetable gardens and insalubrious dwellings, were virtually unknown to Tortosa's inhabitants despite their central location, but were rather seen as places to be avoided.

Aim of the intervention

The Special Plan for the Protection of the Banks of the Ebre takes in the riverside areas throughout the municipal area, making clear the need to enhance the Ebre's double function as a natural corridor and metropolitan park, while also making the two aspects compatible. With this in mind, the whole river course and its area of influence along the 10.4 Km involved was reserved as public lind to be progressively acquired as other new urban activities could in future be located at the edges of the recovered space, thereby reinforcing its structural role within the city.

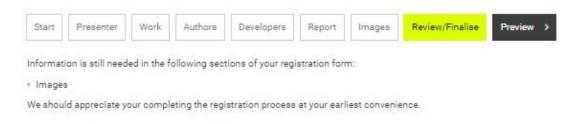
The Project of the new Eare Central Park, as part of the strategy and criteria shaping the Special Plan, aimed to undertake a transformation of the river so to construct in within the axis of the future city-region of Tortsas, on the one hand reatoring its qualities as landscape and protecting the blocknessity of the river system and, on the other, guaranteeing accessibility to the river so as to favour public use of the park without upsetting the delicate natural balance of the river.

private area: review & finalise 12

Step 1

Review your registration. If there is information missing from any of the required fields, you will be informed.

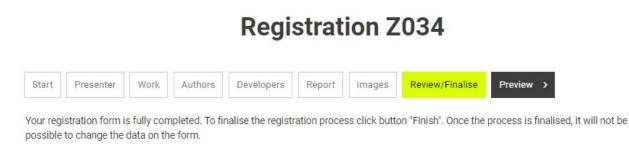
Registration Z034



Step 2

Once all required fields are fully completed, you must finish your registration from the *Finish* button.

Once the registration is closed, you can access it as many times as you want until the closing date of the registration period, but you will not be able to edit it or modify the information entered.









Centre for Contemporary Culture of Barcelona Montalegre, 5, 08001, Barcelona www.cccb.org T. (+34) 93 306 41 00 European Prize for Urban Public Space www.publicspace.org publicspace@cccb.org